July 2022 Labor Market Summary

San Jose-Sunnyvale-Santa Clara Metropolitan Statistical Area Santa Clara County + San Benito County



Mixed Signals — Many Stressors

- GDP Falls for Two Quarters Straight
- Economy ADDS 528,000 Jobs in July
- Nationwide Unemployment Rate LOWERS to 3.5%
- June–July Inflation Change 0%
- August Annual Inflation Rate 8.3% DOWN from July's
 - Energy costs down
 - Food at home cost up >13%
- August average rents in San Jose up 11.7% over the year

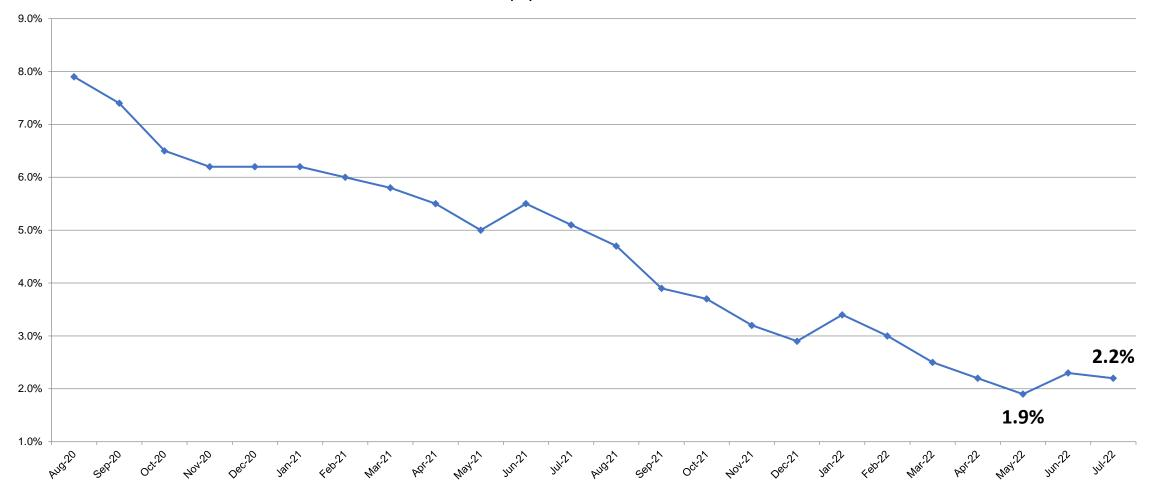
Unemployment Rates

July 2022 MSA: 2.2% County: 2.1% State: 3.9% USA: 3.5%

June 2022 MSA: 2.3% (revised) County: 2.2% State: 4.0% USA: 3.8%



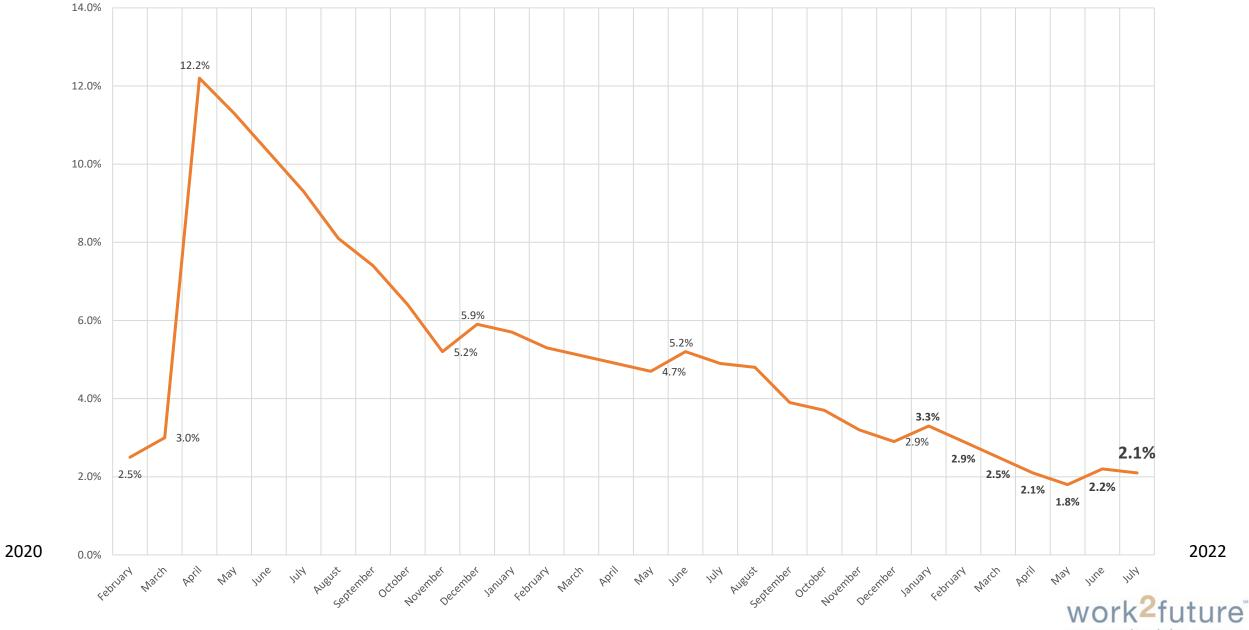
San Jose-Sunnyvale-Santa Clara Metropolitan Statistical Area



Unemployment Rate Historical Trend



Santa Clara County Unemployment Rate



opportunity • jobs • success

Between June 2022 and July 2022 MSA Employment Up 1,200 Jobs to Reach 1,170,700

- Professional & Business Services up 5,300
 - Professional, scientific and technical services 2,800
- Leisure and Hospitality up 1,800
 - Food Services and Drinking Places 1,500
- Information up 1,500
- Health Care and Social Assistance up 900
- Construction 800



Between June 2022 and July 2022

MSA Employment Up 1,200 Jobs to Reach 1,170,700

Weak Spots

- Government down 6,800
 - Local government down 6,100
- Private Educational and Health Services down 1,500
 - Private educational services lost 2,800
 - Health care and social assistance added 900



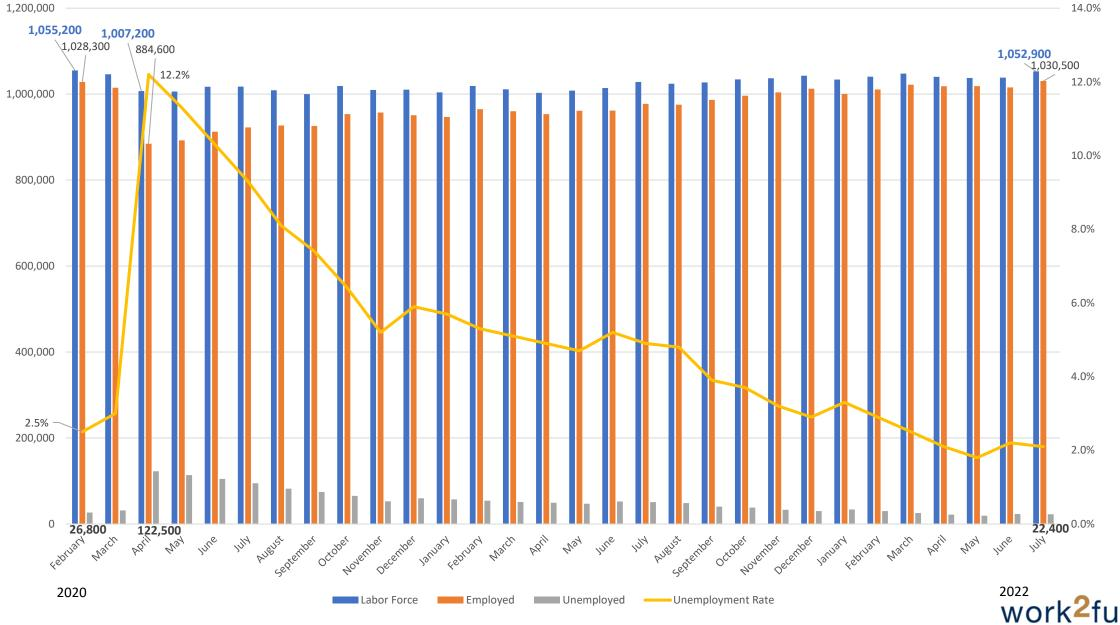
July to July: MSA added 55,700 Jobs 5.0% Increase

- Professional and Business Services up 15,400
 - Professional, Scientific, and Technical Services: 12,500
- Leisure and Hospitality up 19,200
 - Food Services and Drinking Places 13,200
- Information up 7,100
- Private Educational and Health Services up 6.600
- Manufacturing up 5,200

Weak Spot

• Financial Activities down 2,300

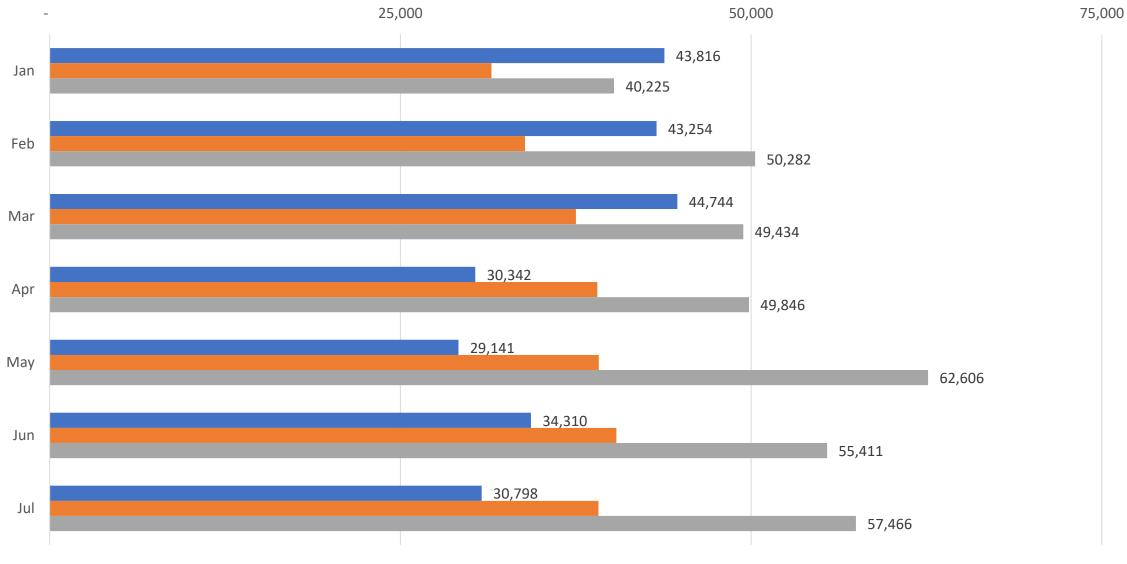




lre

opportunity • jobs • success

Employer Demand



Job Postings – Santa Clara County

■ 2020 Unique ■ 2021 Unique ■ 2022 Unique

Job Posting Intensity – Santa Clara County 50,000 100,000 150,000 200,000 250,000 300,000 350,000 Jan Feb Mar Apr May Jun Jul ■ 2020 Unique ■ 2020 All ■ 2021 Unique ■ 2021 All ■ 2022 Unique ■ 2022 All

Santa Clara County Job Postings and Unemployed



